

FLOW SIDE RGB



Our FAZE FLOW SIDE is a high quality, flexible extruded silicone strip. It is ideal for use along ceilings, walls, cabinetry & stairways; both indoors and outdoors. This strip will ensure a seamless combination of style and functionality to any project!

PROJECT DETAILS

PROJECT:

TYPE:

NOTES:

FEATURES

- + Side emitting light direction, for applications
- + UV & chemical resistant
- + Precise cutting options
- + High CRI excellent colour rendering
- + Compatible with Casambi devices
- + IP67 suitable for outdoor applications
- + Front, side and bottom cable entry connection



Flow Side Bending Diameter 20mm 240mm 20mm **300**mm Max run 13m (62.5mm cutting increments) 0 12mm

DIMENSIONS (mm)

Max run 13m (62.5mm cutting increments)

GENERAL SPECIFICATIONS

LED	11W p/m
Lumens	200 lm
Colour	RGB
Efficacy	18.2 lm/w
Beam	120°
Material	Extruded Silicone
CRI	92+
Finish	White
IP	67
Colour Deviation	SDCM<2
Lifetime	>54,000hrs L70B10
Warranty	5 Years
Voltage	DC 24V

PRODUCT CODE

10-FL1220SRGB **RGB**

CUTTING LENGTHS



62.5mm increments up until 13m

300mm

*Please allow 9mm extra on each side for the end caps

COMPATIBLE CASAMBI DEVICES

BasicDIM Driver 24V 150W	71-CAS24V150
BasicDIM Driver 24V 100W	71-CAS24V100
BasicDIM Driver 24V 60W	71-CAS24V60
BasicDIM Driver 24V 35W	71-CAS24V35



FLOW SIDE ACCESSORIES



SIDE CABLE ENTRY


Code 10-FL1220TWPSE

Dimensions $26.5 \text{ (L)} \times 17 \text{ (W)} \times 24.2$

(H) mm

Finish Transparent

Cable Entry Side

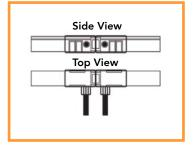


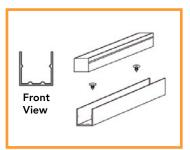
ALUMINIUM PROFILE

Code 10-FL1220P1

Dimensions 1000 (L) x 17.3 (W) x 21.1 (H) mm

Material Aluminium





REAR CABLE ENTRY

Code 10-FL1220TWPRE

Dimensions $26.5 \text{ (L)} \times 17 \text{ (W)} \times 24.2$

(H) mm

Finish Transparent

Cable Entry Bottom



MOUNTING CLIPS (set of 4)

Code 10-FL1220MC

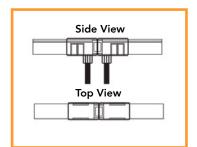
Dimensions 20 (L) x 12.6 (W)

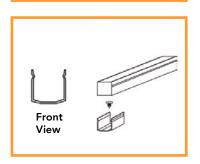
x 18.9 (H) mm

Material Stainless Steel

Each meter requires 4x clips

and 4x screws





STRAIGHT CABLE ENTRY

Code 10-FL1220TWPFE

Dimensions $26.5 \text{ (L)} \times 17 \text{ (W)} \times 24.2$

(H) mm

Finish Transparent

Cable Entry Front



END CAP IP67

Code 10-FL1220EC

Dimensions $\begin{array}{c} 26.5 \text{ (L)} \times 17 \text{ (W)} \\ \times 24.2 \text{ (H)} \text{ mm} \end{array}$

Material Stainless Steel

